


Fenmore Paper Holder 28-58 Installation Instructions





For ease of installation you will need:

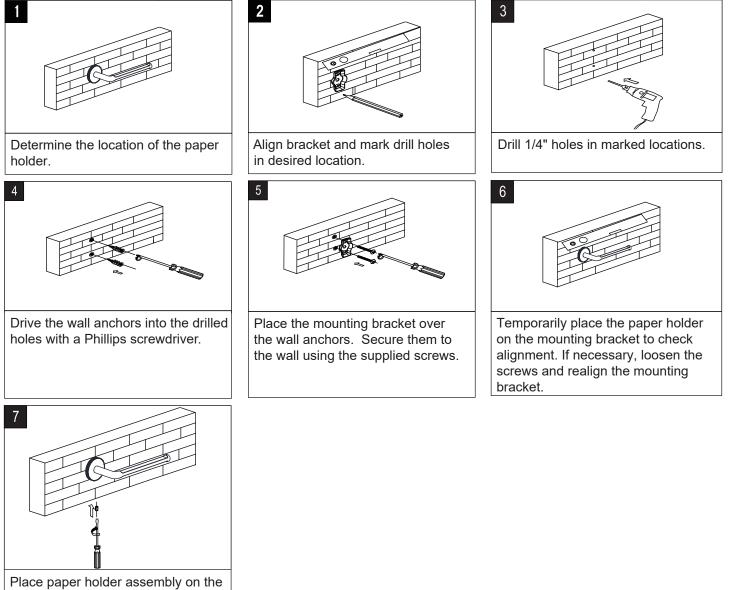
- To read the installation completely before beginning.
- To read all warnings, care, and maintenance information.

Before beginning installation, check for any damage that may have occurred during transport. **Note: Damage claims cannot be made during or after installation.**



28-58

Installation Instructions



Place paper holder assembly on the mounting bracket. Secure it to the wall using the bottom set screw.



Cleaning Instructions

Rinse away any traces of soap and gently dry with a clean, soft cloth after each use. Rinse completely with water and dry any overspray. This will maintain the finish and avoid water spotting.

To remove mineral deposits, use a 50/50 solution of white vinegar and water. Do not allow the solution to soak on the product.

Simichrome Polish® contains a protective film to enhance maintenance and is helpful in preventing water spot buildup. Follow instructions to ensure optimum results.

Never use an abrasive material such as a brush or scouring pad to clean the surface. The use of abrasive cleaners, cleansers or disinfectants will alter the surface finish and void the warranty.

Do not allow certain materials such as toothpaste, cologne, shaving cream, nail polish remover, vinegar, wine, drain and glass cleaners to remain on the surface. Prolonged contact will alter surface finishes and void the warranty.

We DO NOT recommend using any household cleaners as many can cause damage to the finish.

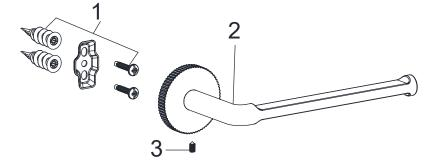
Please see the website for care instructions for specific finishes.

Replacement Parts

No.	Description	Part No.
1	Anchors, Bracket and mounting screws	00072
2	Paper holder	00101** & 00103**
3	Set screws	00839

Note:

The suffixes of ** represent different finishes



Warranty - This Crosswater London product is covered by a limited lifetime warranty. For full details, terms and conditions please visit our website.For further information contact:Crosswater London, 393 Fortune Blvd., Milford, MA 01757www.crosswaterlondon.comToll free number: 844-XWATER-1 (844-992-8371)tel: 508-381-0433fax: 508-381-6068email: technical@crosswaterlondon.com



Installation Dimensions

