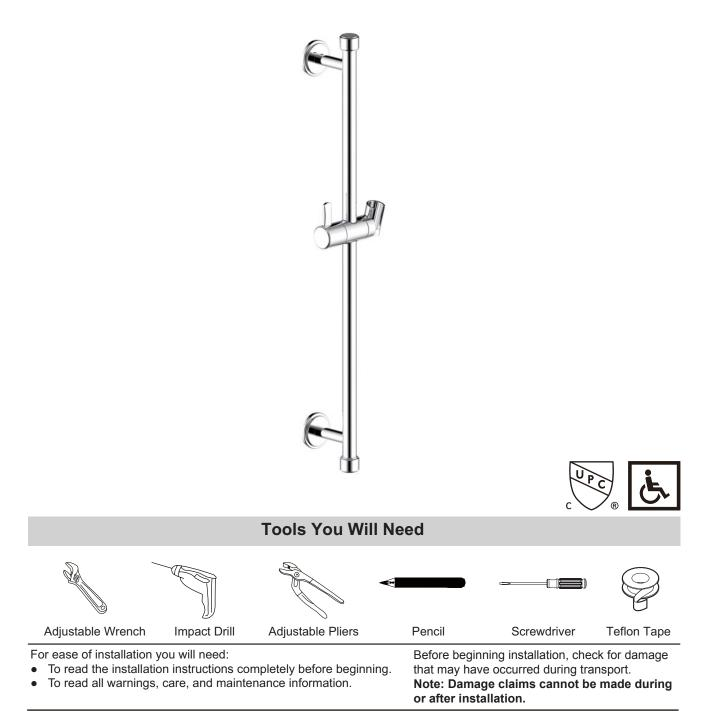
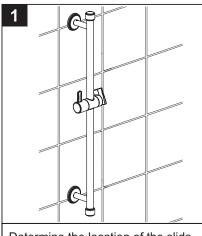


Darby Handshower Rail 15-32

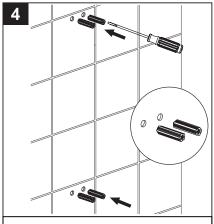
Installation Instructions



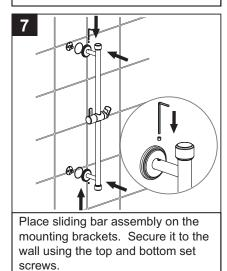


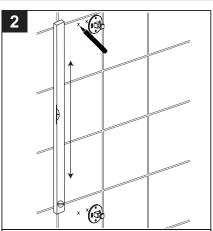


Determine the location of the slide bar.



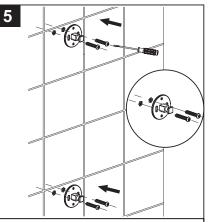
Drive the wall anchors into the drilled holes with a Phillips screwdriver.



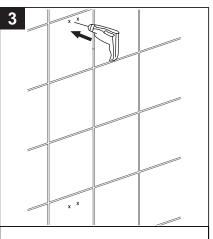


Installation Instructions

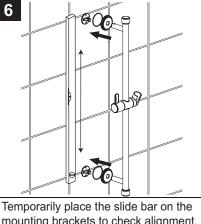
Align brackets and mark drill holes in desired location.



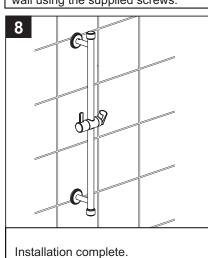
Place the mounting brackets over the wall anchors. Secure them to the wall using the supplied screws.



Drill 1/4" holes in marked locations.



mounting brackets to check alignment. If necessary, loosen the screws and realign the mounting brackets.



Cleaning Instructions

Rinse away any traces of soap and gently dry with a clean, soft cloth after each use. Rinse completely with water and dry any overspray. This will maintain the finish and avoid water spotting.

To remove mineral deposits, use a 50/50 solution of white vinegar and water. Do not allow the solution to soak on the product. Simichrome Polish® contains a protective film to enhance maintenance and is helpful in preventing water spot buildup. Follow instructions to ensure optimum results.

Never use an abrasive material such as a brush or scouring pad to clean the surface. The use of abrasive cleaners, cleansers or disinfectants will alter the surface finish and void the warranty.

Do not allow certain materials such as toothpaste, cologne, shaving cream, nail polish remover, vinegar, wine, drain and glass cleaners to remain on the surface. Prolonged contact will alter surface finishes and void the warranty.

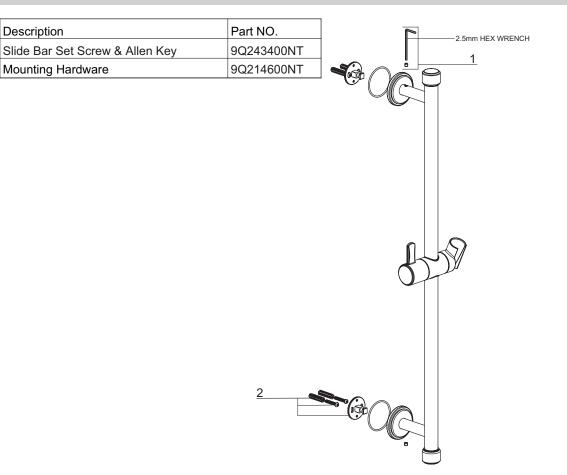
We DO NOT recommend using any household cleaners as many can cause damage to the finish.

Please see the website for care instructions for specific finishes.

NO.

1

2



Replacement Parts



Applicable Standards/Codes

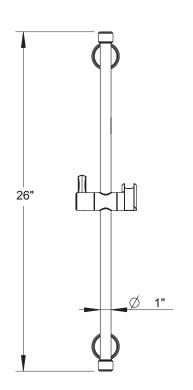
IAPMO certified to meet or exceed the following:

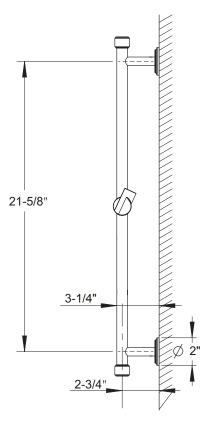
- ASME A112.18.1/CSA B125.1
- Uniform Plumbing Code
- National Plumbing Code of Canada
- ADA Compliant



15-32

Installation Dimensions





Warranty - This Crosswater London product is covered by a limited lifetime warranty. For full details, terms and conditions please visit our website.For further information contact:Crosswater London, 393 Fortune Blvd., Milford, MA 01757www.crosswaterlondon.comToll free number:844-XWATER-1 (844-992-8371)tel: 508-381-0433fax: 508-381-6068email: technical@crosswaterlondon.com

4